#### Ordering Information

3611301			
Appearance	Item	Measured particle diameter	Model
**************************************	Air Particle Sensor Particle measurement type	0.3, 0.5, or 1.0 μm min.	ZN-PD03-S
	Air Particle Sensor Dust measurement type	5µm(10µm), 20µm(30µm), 50µm min. ( )is selectable.	ZN-PD50-S

#### **PC Software**

Appearance	Item	Model		
	Wave Inspire ES	ZN-SW11-S		

stem Requirements
OS:Windows XP, Windows Vista
CPU:Compatible with Intel processors, 1GHz or higher
Memory:1GB or more (2GB or more recommended)

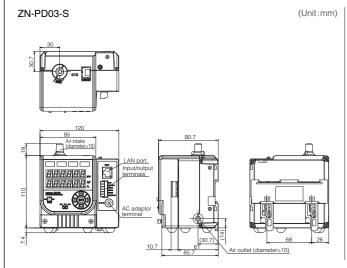
#### 

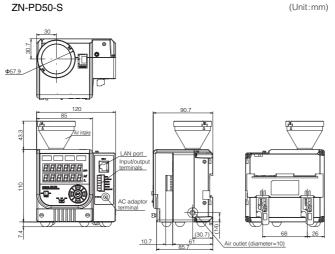
Appearance	Item	Model
•	Change filter set for Particle measurement type	ZN9-PF1-S
	Change filter set for Dust measurement type	ZN9-PF2-S
0	Exhaust tube(4m)	ZN9-PT4-S
	Exhaust tube(8m)	ZN9-PT8-S
0	Filter for cleaning	ZN9-PC1-S

#### ■ Specifications

Model	Particle measurement type	Dust measurement type	
Item	ZN-PD03-S	ZN-PD50-S	
Measurement method	90° sideways light-scattering method		
Light source	Semiconductor laser		
Measured particle diameter	0.3, 0.5, or 1.0 μm min.	5μm(10μm), 20μm(30μm), 50μm min.(See note 1.)	
Particle concentration	0 to 100,000particles/cf	0 to 50,000particles/cf	
Sample flow rate	≧2.8Litter/min	≧6.0Litter/min	
Status outputs(2 outputs)	Photo coupler output (Status outputs linked with clean levels)		
System error status output			
Trigger Input	Photo coupler input		
Communication interface	Ethernet twisted-pair cable connector (TCP/IP)		
Indicators	Clean Levels:4levels(adjustable) 7-segment main display (red/6digits):Count value (Selectable particles/cf, particles/Lifter, counts of particles per measurement time) 7-segment sub-display(green/6 digits):Selected particle diameter		
Measure Mode	Real-time mode (by second)/Cycle mode(by set cycle)/Trigger mode(by trigger)		
Power supply voltage	DC19V (See note 2.)		
Current consumption	1A MAX		
Ambient temperature range	Operating: 0 to 35°C	Operating: 0 to 40°C	
Ambient temperature range	Storage: -15 to 50°C (with no icing or condensation)		
Ambient humidity range	Operating and storage: 35% to 85% (with no icing or condensation)		
Insulation resistance	20 MΩ min. at 500 VDC		
Withstand voltage	1,000 VAC, 50/60 Hz for 1 min		
Vibration resistance	110 to 55 Hz, 0.3-mm double amplitude, 50 min		
Materials	ABS		
Degree of protection	IP20		
Installation method	DIN track mount / Self standing		
Weight (Packed state)	Approx.1.7kg		
Accessories	Instruction Sheet, AC adapter		
Accessories	Air-intake tube(Tubing ID : Φ10mm, Length 1m)×1	Air filter ×1	

#### Dimensions





# **OMRON Corporation**

**Industrial Automation Company** Sensing Devices Division H.Q. **Growth Industry Promotion Dept.** 

Shiokoji Horikawa, Shimogyo-ku, Kyoto, 600-8530 Japan Tel: (81) 75-344-7211/Fax: (81) 75-344-7107

Regional Headquarters OMRON EUROPE B.V. **Sensor Business Unit** 

Carl-Benz-Str. 4, D-71154 Nufringen,

Tel: (49) 7032-811-0/Fax: (49) 7032-811-199

OMRON Industrial Automation Global: www.ia.omron.com

## OMRON ELECTRONICS LLC

One Commerce Drive Schaumburg, IL 60173-5302 U.S.A. Tel: (1) 847-843-7900/Fax: (1) 847-843-7787

# OMRON ASIA PACIFIC PTE. LTD.

No. 438A Alexandra Road # 05-05/08 (Lobby 2), Alexandra Technopark, Singapore 119967 Tel: (65) 6835-3011/Fax: (65) 6835-2711

#### OMRON (CHINA) CO., LTD.

Room 2211, Bank of China Tower, 200 Yin Cheng Zhong Road, PuDong New Area, Shanghai, 200120, China Tel: (86) 21-5037-2222/Fax: (86) 21-5037-2200

# **Authorized Distributor:**

© OMRON Corporation 2008 All Rights Reserved. In the interest of product improvement, specifications are subject to change without notice.

Cat. No. E397-E1-01(WEB1)

Printed in Japan (0709) (KW)

# OMRON

# New

**Production-Environmental** Sensing Series The First

**Air Particle Sensor ZN-PD-S** 

**Cost Effective and Wide range measurement size** (From Particle to Dust)

**Optimized Quality Management** with Real-time Particle **Monitoring System** 



Particle measurement type ( 0.3µm to 1µm)



# **Particle/contamination Real-time Monitoring**

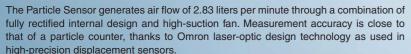
Thinking of upgrading from manual fixed-point particle measurement in your clean environment to a continuous monitoring solution?

The ZN-PD03-S Particle Sensor (Particle Type) provides continuous high-precision monitoring at a very low set-up cost.

It is ideal for traceability and fault analysis and substantially reduces labor expenses.

# Combines high-precision measurement with continuous monitoring


# Measurement accuracy to rival a particle counter? In Class





and the level of scattered light from particles is measured.

■ Typical air cleanliness readings from different types of measuring devices



Cleanliness levels varied in a CLASS 100 (approx.) environment using FFU air flow control.

# Particle measurement type Model ZN-PD03-S


0.3ստ | 0.5ստ | 1.0ստ

Simultaneous real-time sensing

# Low-maintenance design for continuous measurement

The maintenance workload is reduced substantially through a combination of long-lasting fan construction and intermittent laser mode designed to prolong the life span of the laser. Maintenance costs are also much lower since the Particle Sensor does not need an external pump which tends to require frequent replacement.

alarms in accordance with monitoring levels



Multi-point continuous monitoring in clean room



# **Ambient Dust Real-time Monitoring**

Foreign matter in the production environment can affect the quality of finished products. Perhaps your production environment is affected by dust? The largest form of particles, typically carried by human operators and generated by machinery.

The ZN-PD50-S Particle Sensor (Dust measurement type) provides the most simple and effective solution yet for monitoring dust levels.

# Measure dust levels and identify dust sources with a single unit

#### Efficient measurement of **Dust Catcher feature to** falling dust identify dust sources

The combination of a powerful fan and a funnel-shaped air intake efficiently captures falling dust. A built-in filter prevents large dust particles from entering the system and causing internal blockages. The filter is simple

Double-sided tape on the pull-out Trap Box captures dust particles. The dust can then be analyzed under a microscope to determine

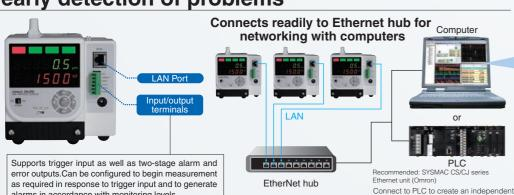








# Measurement data is used for trend analysis and early detection of problems





**Optimized Quality Management with** Two valuable Models!


Visual representation of particle volumes makes it easier to identify trends for faster analysis! Also handles time-consuming tasks such as data storage and collation.

### Real-time analysis of measurement data

**Dust** measurement type

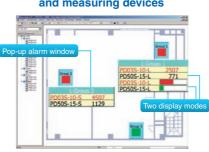
Model ZN-PD50-S

5(10)μm 20(30)μm



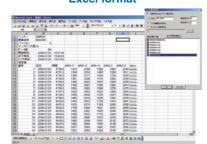
Shows hourly and daily trends at a glance-idea for early detection of problems.

### **Diagram layout of equipment** and measuring devices



Pop-up windows provide immediate notification of alarms to enable a rapid response

### Convert selected data to **Excel format**



Select required log data and convert to CSV file format. Direct import into Excel file format is also